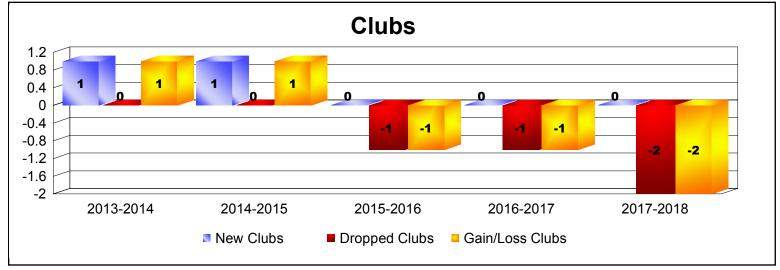
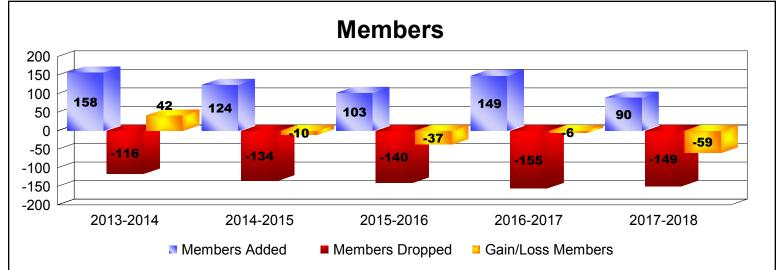
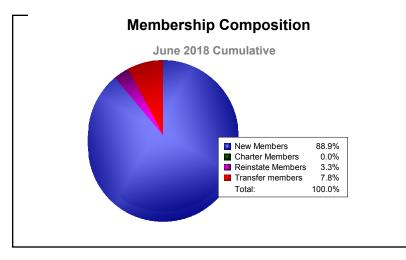
District 101 S

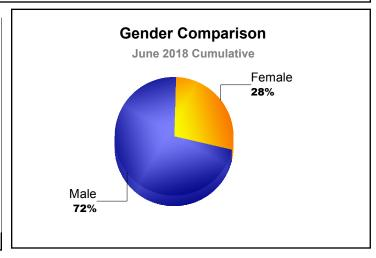
As of June 2018 Cumulative

| Year | New Clubs | Dropped Clubs | Gain/ Loss Clubs | New Members | Charter Members | Reinstate Members | Transfer Members | Total Member Added | Total Members Dropped | Gain/ Loss Members |
|-----------|--------------|------------------|------------------------|----------------|--------------------|----------------------|---------------------|--------------------------|-----------------------------|--------------------------|
| 2013-2014 | 1 | 0 | 1 | 128 | 23 | 1 | 6 | 158 | -116 | 42 |
| 2014-2015 | 1 | 0 | 1 | 89 | 25 | 5 | 5 | 124 | -134 | -10 |
| 2015-2016 | 0 | -1 | -1 | 96 | 2 | 1 | 4 | 103 | -140 | -37 |
| 2016-2017 | 0 | -1 | -1 | 138 | 0 | 1 | 10 | 149 | -155 | -6 |
| 2017-2018 | 0 | -2 | -2 | 80 | 0 | 3 | 7 | 90 | -149 | -59 |
| Average | 0 | -1 | 0 | 106 | 10 | 2 | 6 | 125 | -139 | -14 |









MBR0065 Page 1 of 1 8/27/2018 9:22:01AM